



English Holiday Homework Session: 2024-25

- 1. Read the newspaper regularly during your holidays. Get 5 pictures from paper. Paste them in your scrap book and give a caption to each picture.
- 2. Write a paragraph of 100 to 120 words, about your visit to any place in holidays (with your family) Paste the pictures also. (scrap book)
- 3. Books are our best friends & holidays are the best time to bond with them even more strongly than before. Here is a list of suggested reading or you can read any or you other book of your choice.
 - Charlie and the chocolate factory
 - Fantastic Mr. Fox
 - The Princess and the Ceoblin

Write the review for that book, here are some tips.

- The name of the book along with the author.
- > The setting of the story.(write in brief about the story.)
- Main idea of the story.
- What you liked about the story, Characters in it, give reasons!
- Anything in the story that touched you or you found interesting/funny/exciting/scary.
- 4. Make a chart on topic nouns:-
 - Roll number 1 to 10 = Proper Nouns
 - Roll number 11 to 20 = Common Nouns
 - Roll number 21 to 32 = Abstract Nouns
- 5. Practice one page of cursive writing in a separate thin copy. You may us old 4 line copy for this.



ग्रीष्मकालीन अवकाश गृहकार्य

सत्र : २०२४-२५

प्रश्न 1 : संयुक्त अक्षर से पांच पांच शब्द बनाकर अपनी कक्षा पुस्तिका मे लिखिए।

प्रश्न 2 : आपका प्रिय त्योहार कौन सा है? चित्र सहित अपने शब्दों में लिखिए ।

प्रश्न 3 : किसी एक विषय पर चार्ट बनाइए।

- सड़क पर दिखाई देने वाली यातायात के संकेत का चित्र बनाकर उसके बारे में लिखिए।
- ❖ इन फलों का चित्र बनाकर उनके बारे में लिखिए।(आम ,केला, संतरा, सेब)
 धरोहर पेज नंबर 91 तो 97.

प्रश्न 4- अपने प्रिय खेल के खिलाड़ियों का कोलाज बनाइए।



Mathematics Holiday Homework Session: 2024-25

1. Collect these telephone numbers for ready to reference.

Father.....

Mother.....

Family doctor.....

Ambulance.....

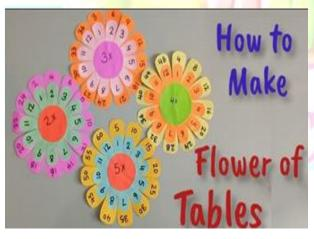
Police.....

Fire station.....

Round off the numbers to the nearest hundreds and thousands.

Write the ways in which these numbers help us in our daily life.

- 2. Draw place value chart of Indian system and International system neatly on a chart.
- 3. Build up the multiplication tables on a chart by drawing flowers beautifully from 6 to 15 on chart paper.





1. Solve the worksheet on A4 size sheet.

MENTAL MATHS

- 1. 3×____ = 21
- 2. There are 24 flowers in 4 baskets. How many flowers will be there in each basket?
- 3. 23+18+7= _____
- 4. I am greater than 78 and less than 82. I am 10 less than 90. Who am I?
- 5. 18 is one less than what number?
- Form 3 digit numbers with 1, 8, 5 and find the smallest 3 digit number among them.
- 7. Which is the largest 2 digits number?
- 8. Thomas distributed 5 chocolates each to 4 of his friends on his birthday. How many chocolates were there in total?
- 9.Malar had 85 beads with her. She gave 24 beads to her friend Meena. How many beads does malar have now?
- 10.Priya is 3 years old. Kumar is 5 years elder than his sister. What is Kumar's age?





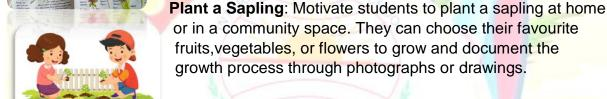




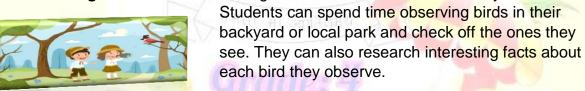
EVS Holiday Homework Session: 2024-25

Nature Journaling: Encourage students to start a nature journal where they can

record observations about plants, animals, and the environment around them. They can sketch what they see, describe the weather, and note any changes they observe over the summer.



Bird Watching: Create a bird watching checklist with common birds in your area.



Recycling Challenge: Encourage students to reduce waste over the summer by starting a recycling challenge. They can keep track of how much they recycle each week and come up with creative ways to reuse materials at home.

Create a Nature Collage: Encourage students to collect items from nature, such as leaves, flowers, and feathers, to create a nature collage. They can arrange the items on a piece of cardboard or paper and glue them down to create a beautiful work of art.

{Note: Jot down your research work in A-4 Sheet and compile it in a decorated file.}



Art n Craft Summer Holiday Homework Session: 2024-25

Time to get crafty with these art and craft, Try to make a recycled craft material and decorate your class.









General Instruction:

- **❖** Do all the work under the guidance of your parents.
- Do all work with neat and clear handwriting.
- Mention the date and day clearly.
- Try to do your written work regularly to enhance your writing power.
- Pay special attention towards your health.
- Kindly submit your holiday homework timely.

Submission date: 20/06/2024